




COMMITTED TO SERVICE EXCELLENCE

The 2020 Water Quality Report summarizes the quality of New Braunfels Utilities' (NBU) drinking water delivered to you over the past year, what it contains, where it comes from, and how it compares to Environmental Protection Agency (EPA) and Texas Commission on Environmental Quality (TCEQ) standards for the period of January 1 to December 31, 2019. New Braunfels Utilities is pleased to provide you with important information about your drinking water and the efforts made for it to be safe and dependable.



New Braunfels Utilities, Your Water Provider

New Braunfels Utilities (NBU) customers have the benefit of multiple water sources.

The Gruene Surface Water Treatment Plant treats eight million gallons of water a day, which is obtained from the Guadalupe River run-of-river rights, as well as water leased from the Canyon Reservoir.

In addition, NBU has pumping rights from five groundwater wells over the Edwards Aquifer, and six groundwater wells over the Trinity Aquifer, bringing our total water supply up to 36,719 acre-feet. New Braunfels Utilities also has an agreement with the City of Seguin to purchase 1,100 acre-feet of water. To reduce capital expenditures in transmissions lines, NBU has negotiated with both Springs Hill and the Canyon Regional Water Authority (CRWA) to accept source water from CRWA's Lake Dunlap Water Treatment Facility through an interconnection with Springs Hill's distribution system.

Water resources planning takes into account long-term growth and new developments that are located within the NBU certificated service area. New Braunfels Utilities is prepared to meet the needs of its customers for years to come.

Drinking Water Standards

New Braunfels Utilities' drinking water is obtained from surface and groundwater sources which come from the Edwards South Balcones Fault Zone, the Trinity Aquifer, and the Guadalupe River.

The TCEQ completed an assessment of NBU's source water and results indicate that some of these sources are susceptible to certain contaminants.

The sampling requirements for the NBU water system are based on this susceptibility and previous sample data. Any detections of these contaminants may be found in this Water Quality Report. For more information on source water assessments and protection efforts of the NBU system, contact the Water Treatment and Compliance Manager at 830.608.8901.

Drinking Water Sources

The sources of drinking water (both tap water and bottled water) include rivers, lakes, streams, ponds, reservoirs, springs, and wells.

As water travels over the surface of the land or through the ground, it dissolves naturally occurring minerals and, in some cases, radioactive material, and can pick up substances resulting from the presence of animals or from human activity.

Drinking water, including bottled water, may be reasonably expected to contain at least small amounts of some contaminants.

The presence of contaminants does not necessarily indicate that water poses a health risk.

More information about contaminants and potential health effects can be obtained by calling the EPA's Safe Drinking Water Hotline at 800.426.4791.

Contaminants that may be present in source water include:

Microbial, such as viruses and bacteria, which may come from sewage treatment plants, septic systems, agricultural livestock operations, and wildlife.

Inorganic, such as salts and metals, can occur naturally or result from urban storm water runoff, industrial or domestic wastewater discharges, oil and gas production, mining, or farming.


Pesticides and herbicides, may come from a variety of sources such as agriculture, urban storm water runoff, and residential uses.

Organic chemical, including synthetic and volatile organic chemicals, may be byproducts of industrial processes and petroleum production, and can also come from gas stations, urban storm water runoff, and septic systems.

Radioactive, can occur naturally or as the result or the result of oil and gas production and mining activities.

In order to ensure that tap water is safe to drink, the EPA prescribes regulations which limit the amount of certain contaminants in water provided by public water systems. Food and Drug Administration (FDA) regulations establish limits for contaminants in bottled water, which must provide the same protection for public health.

Contaminants in drinking water may cause taste, color, or odor problems. These types of problems are not necessarily causes for health concerns. For more information on taste, odor, or color of drinking water, please contact NBU at 830.608.8901.



UNDERSTANDING LEAD AND COPPER HEALTH CONCERNS


New Braunfels Utilities began a reduced monitoring sampling program for lead and copper in 1992.

The New Braunfels Utilities' system does not contain service lines made of lead, and therefore lead is not an issue. However, NBU works with 30 homeowners of older houses to regularly test their systems. We do this to help determine levels of lead and copper that may be leaching from the homes' plumbing systems. Lead can leach into water from plumbing materials such as lead-based solder and brass fixtures. All results (shown on page 7) are well under the Action Level for these contaminants.

If present, elevated levels of lead can cause serious health problems, especially for pregnant women and young children. Lead in drinking water is primarily from materials and components associated with service lines and home plumbing. New Braunfels Utilities is responsible for providing high-quality drinking water; however, we cannot control the variety of materials used in plumbing components. When your water has been sitting for several hours, you can minimize the potential for lead exposure by flushing your tap for 30 seconds to two minutes before using water for drinking or cooking.

If you are concerned about lead in your drinking water, you may wish to have your water tested.

Information on lead in drinking water, testing methods, and steps you can take to minimize exposure is available from the Safe Drinking Water Hotline 800.426.4791 or at epa.gov/safewater/lead.



WATER QUALITY DATA

New Braunfels Utilities' water is rated Superior in quality by the TCEQ.

The table (shown on page 7) lists all the contaminants NBU detected in the drinking water during the 2019 reporting period. The presence of contaminants did not indicate the water posed a health risk. In fact, none of the test results indicated a violation of federal, state, or NBU standards for water quality and public health.

Unless otherwise indicated, the data present in the table is from testing conducted between January 1 to December 31, 2019.

WATER LOSS

In the water loss audit submitted to the Texas Water Development Board for the time period of January 1 to December 31, 2019, the NBU system lost an estimated total of 763,408,073 gallons of water through main breaks, leaks, inaccurate customer metering, theft, and other causes.



Definitions

The tables in this report contain scientific terms and measures, some of which may require explanation.

Action Level – The concentration of a contaminant which, if exceeded, triggers treatment or other requirements which a water system must follow.

Action Level Goal (ALG) — The level of a contaminant in drinking water below which there is no known or expected risk to health. Action Level Goals allow for a margin of safety.

Avg – Regulatory compliance with some MCLs are based on running annual average of monthly samples.

Level 1 Assessment – A Level 1 Assessment is a study of the water system to identify potential problems and determine (if possible) why total coliform bacteria have been found in the water system.

Level 2 Assessment – A Level 2 Assessment is a very detailed study of the water system to identify potential problems and determine (if possible) why an E. coli MCL violation has occurred and/or why total coliform bacteria have been found in the water system on multiple occasions.

Maximum Contaminant Level (MCL) — The highest level of a contaminant that is allowed in drinking water.

Maximum Containment Levels are set as close to the MCLG as feasible using the best available treatment technology.

Maximum Contaminant Level Goal (MCLG) — The level of a contaminant in drinking water below which there is no known or expected risk to health. Maximum Containment Level Goals allow for a margin of safety.

Maximum Residual Disinfectant Level (MRDL) -

The highest level of disinfectant allowed in drinking water. There is convincing evidence that the addition of a disinfectant is necessary for the control of microbial contaminants.

Maximum Residual Disinfectant Level Goal (MRDLG) -

The level of a drinking water disinfectant below which there is no known or expected risk to health. Maximum Residual Disinfectant Level Goals do not reflect the benefits of the use of disinfectants to control microbial contaminants

MFL - Million Fibers per Liter (a measure of asbestos).

mrem – Millirems per year (a measure of radiation absorbed by the body).

na – Not applicable.

NTU - Nephelometric Turbidity Units (a measure of turbidity).

pCi/L - Picocuries per Liter (a measure of radioactivity).

ppb – Micrograms per liter or parts per billion - or one ounce in 7,350,000 gallons of water.

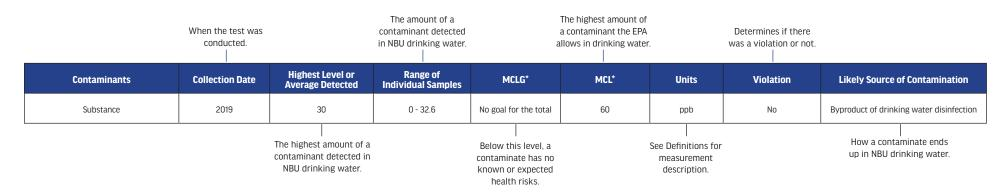
ppm – Milligrams per liter or parts per million - or one ounce in 7,350 gallons of water.

ppq — Parts per quadrillion, or picograms per liter (pg/L).

ppt – Parts per trillion, or nanograms per liter (ng/L).

Treatment Technique or TT — A required process intended to reduce the level of a contaminant in drinking water.

UNDERSTANDING YOUR WATER QUALITY REPORT



This report is an example. * See Definitions, page 5.







PWS ID: TX0460001

2020 WATER QUALITY REPORT

Coliform Bacteria

Maximum Contaminant Level Goal	Total Coliform Maximum Contaminant Level	Highest No. of Positive	Fecal Coliform or E. Coli Maximum Contaminant Level	Total No. of Positive E. Coli or Fecal Coliform Samples	Violation	Likely Source of Contamination
0	5% of monthly samples are positive.	1.2	N/A	0	No	Naturally present in the environment.

Lead and Copper	Date Sampled	MCLG	Action Level (AL)	90th Percentile	# Sites Over AL	Units	Violation	Likely Source of Contamination
Copper	2019	1.3	1.3	0.207	0	ppm	No	Erosion of natural deposits; Leaching from wood preservatives; Corrosion of household plumbing systems
Lead	2019	0	15	2	0	ppb	No	Corrosion of household plumbing systems; Erosion of natural deposits

Disinfection By- Products	Collection Date	Highest Level Detected	Range of Individual Samples	MCLG	MCL	Units	Violation	Likely Source of Contamination
Haloacetic Acids (HAA5)	2019	31	0 - 35.2	No goal for the total	60	ppb	No	Byproduct of drinking water disinfection

^{**} The value in the Highest Level or Average Detected column is the highest average of all HAA5 sample results collected at a location over a year'

Total Trihalomethanes (TTHM)	2019	74	0 - 75	No goal for the total	80	ppb	No	Byproduct of drinking water disinfection
------------------------------	------	----	--------	-----------------------	----	-----	----	--

^{**} The value in the Highest Level or Average Detected column is the highest average of all TTHM sample results collected at a location over a year'

Inorganic Contaminants	Collection Date	Highest Level Detected	Range of Individual Samples	MCLG	MCL	Units	Violation	Likely Source of Contamination
Barium	2019	0.055	0.0293 - 0.055	2	2	ppm	No	Discharge of drilling wastes; Discharge from metal refineries; Erosion of natural deposits
Cyanide	2019	50	50 - 50	200	200	ppb	No	Discharge from plastic and fertilizer factories; Discharge from steel/metal factories
Fluoride	2019	1.2	0.48 - 1.21	4	4.0	ppm	No	Erosion of natural deposits; Water additive which promotes strong teeth; Discharge from fertilizer and aluminum factories
Nitrate [measured as Nitrogen]	2019	2	0.52 - 1.96	10	10	ppm	No	Runoff from fertilizer use; Leaching from septic tanks, sewage; Erosion of natural deposits

Radioactive Contaminants	Collection Date	Highest Level Detected	Range of Individual Samples	MCLG	MCL	Units	Violation	Likely Source of Contamination
Combined Radium 226/228	03/24/2015	1.5	1.5 - 1.5	0	5	pCi/L	No	Erosion of natural deposits

Disinfectant Residual

Disinfectant Residual	Year	Average Level	Range of Levels Detected	MRDL	MRDLG	Units	Violation	Source in Drinking Water
Chloramines	2019	2.5	0.5 - 4.8	4	4	ppm	No	Water additive used to control microbes

Turbidity

	Level Detected Limit (Treatment Technique)		Violation	Likely Source of Contamination		
Highest single measurement	0.47 NTU	1 NTU	No	Soil runoff		
Lowest monthly % meeting limit	100%	0.3 NTU	No	Soil runoff		

Total Organic Carbon

The percentage of Total Organic Carbon (TOC) removal was measured each month and the system met all TOC removal requirements set, unless a TOC violation is noted in the violations section.

PWS ID: TX0460001

For More Information:

Contact New Braunfels Utilities Manager of Water Treatment and Compliance. at 830.608.8901.

Public Participation Opportunities:

New Braunfels Utilities (NBU) Board of Trustees meetings are held the last Thursday of the month at the NBU Main Office (263 Main Plaza) unless otherwise scheduled.

To learn about future public meetings (concerning your drinking water) or to request to schedule one, please call 830.608.8901.

Reach Us by Phone:

830.629.8400 (Main Office)

830.629.4628 (After hours, on weekends, and holidays)

Visit Us on the Web:

nbutexas.com

New Braunfels Utilities:

263 Main Plaza New Braunfels, Texas 78130

Standard Lobby and Drive Through Hours: Monday through Friday 8:00 a.m. to 5:00 p.m.

En Español:

Este informe incluye información importante sobre el agua potable.

Si usted necesita más información en español, llame al 830.608.8901.



nbutexas.com/2020waterreport









